# StarTrack 2030 Fund®

Portfolio Date: 3/31/2024

Maintained by: **Matrix Trust Company** 

Fund Profile			
CUSIP	337739452		
Morningstar Category	US SA Target-Date 2030		
Manager Name	Matt Lankford		
Base Currency	US Dollar		
Fee/ Expense			
Net Expense Ratio	0.69		

<sup>\*</sup>Fee per \$1000 is assuming no return and based on total net expense for one year

# **Portfolio Construction**

The 2030 Fund seeks to invest 80% of its assets in equity mutual funds and 20% of its assets in fixed-income mutual funds. The Fund will strive to maintain such an asset mix, depending on the prevailing market conditions, until approximately 10-15 years before the stated target date. Once the Fund is within the final 10-15 years of the target date, the Fund will seek to reduce risk on a periodic basis by adjusting the Fund's ratio of equity to fixed-income mutual funds downward as the target date approaches. Upon the target date, the Fund will seek to achieve an asset allocation of 30% equity mutual funds and 70% fixed-income mutual funds.

# **Operations Information**

Fee per \$1,000

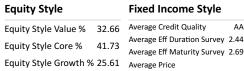
Net Assets - Share Class 15,500,000 Inception Date 11/30/2006 18.02 Turnover Ratio %

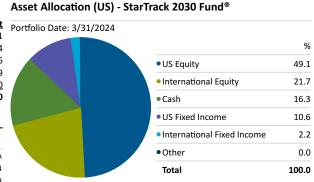
# **Investment Philosophy**

The StarPath Funds® investment philosophy is based on the following core beliefs for equity investing: Diversification reduces risk; Markets are efficient; Asset allocation is the key determinate of portfolio returns; Passive management is superior to active management; Asset class investing is superior to indexing. Rogers' core beliefs for fixed-income investing include: Invest in high-quality, investment grade fixed-income securities and Keep durations and maturities short to intermediate.

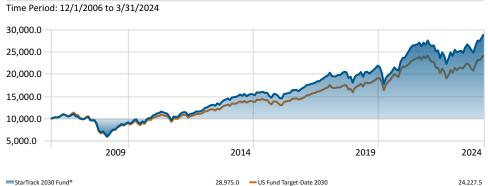
Top Holdings				
Asset Name	Port %			
DFA US Core Equity 1 I	36.35			
DFA International Core Equity I	15.56			
DFA Five-Year Global Fixed-Income I	11.67			
DFA Short-Term Government I	10.56			
DFA Global Real Estate Securities Pol	6.40			
DFA Emerging Markets Core Equity I	4.78			
DFA Inflation-Protected Securities I	4.65			
DFA US Large Cap Value I	4.26			
DFA US Small Cap Value I	4.19			
Federated Hermes Treasury Obl IS	1.57			

#### Top 5 out of 13,089 Stocks Held **Weight** Microsoft Corp 1.81 Apple Inc 1.64 **NVIDIA Corp** 1.16 Amazon.com Inc 0.89 Meta Platforms Inc Class A 0.70 Total 6.20





### **Investment Growth**



	YTD	1 Year	3 Years
StarTrack 2030 Fund®	5.25	15.58	4.75
US Fund Target-Date 2030	4.55	13.67	2.89

Trailing Returns - Investment and Category

#### **Risk & Return Since Inception** Cat Avg Inv 6.33 Return 5.17 Std Dev Population 13.39 12.46 **Downside Deviation** 1.59 0.00 Alpha 0.95 0.00 Beta 1.06 1.00 97.06 100.00 Sharpe Ratio (arith) 0.38 0.31 0.00 Tracking Error 2.42

# Principal Risk

Performance information reflects past performance and does not guarantee future results. All returns are net of any fees that accrued within the fund, for more information on the fees please visit the fund's web page noted above. Investment return and principal value will fluctuate such that shares, when redeemed, may be worth more or less than their original cost. All returns that exceed 12 months are annualized.

Investment Products: Not FDIC Insured - No Bank Guarantee - May Lose Value

Subadvisor:

Trustee:



Matrix Trust Company 717 17th Street, Suite 1300 Denver, CO 80202

Email: MatrixAdvisorServices@Broadridge.com Phone: 866.935.6824



Rogers Wealth Group Craig Rogers 1330 Summit Avenue Fort Worth, TX 76102 T: 866-4-ROGERS

<sup>\*</sup>No commissions or redemption fees charged for purchases and sales of interests in the fund