StarTrack Retirement Income Fund®

Portfolio Date: 3/31/2024

Maintained by: Matrix Trust Company

Fee/ Expense	
Base Currency	US Dollar
Manager Name	Matt Lankford
Morningstar Category	US SA Target-Date 2000-2010
CUSIP	337739478
Fund Profile	

^{*}Fee per \$1000 is assuming no return and based on total net expense for one year

Portfolio Construction

0.68

\$6.80

The StarTrack Retirement Income Fund was originally established as the StarTrack 2010 fund. As the target date approached, risk was reduced on a periodic basis by adjusting the fund's ratio of equity to fixed income mutual funds. Since reaching its target date the Fund has maintained an asset allocation of 30% equity mutual funds and 70% fixed income mutual funds.

Operations Information

Net Expense Ratio Fee per \$1,000

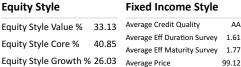
Net Assets - Share Class16,560,000Inception Date11/30/2006Turnover Ratio %10.36

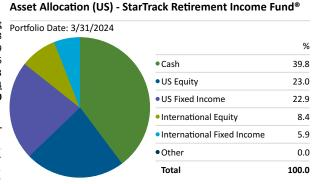
Investment Philosophy

The StarPath Funds® investment philosophy is based on the following core beliefs for equity investing: Diversification reduces risk; Markets are efficient; Asset allocation is the key determinate of portfolio returns; Passive management is superior to active management; Asset class investing is superior to indexing. Rogers' core beliefs for fixed-income investing include: Invest in high-quality, investment grade fixed-income securities and Keep durations and maturities short to intermediate.

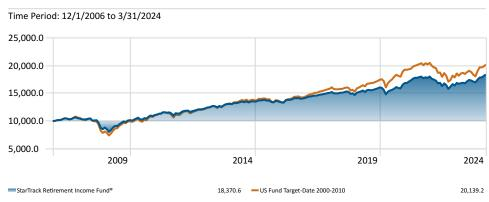
Top Holdings	
Asset Name	Port %
DFA Five-Year Global Fixed-Income I	30.68
DFA Short-Term Government I	29.30
DFA US Core Equity 1 I	17.55
DFA Inflation-Protected Securities I	6.65
DFA International Core Equity I	6.01
DFA US Large Cap Value I	2.18
DFA US Small Cap Value I	2.15
DFA Emerging Markets Core Equity I	1.97
DFA Global Real Estate Securities Po	1.89
Federated Hermes Treasury Obl IS	1.61

Top 5 out of 11,043 Stocks Held Weight Weight Microsoft Corp 0.88 Apple Inc 0.79 NVIDIA Corp 0.56 Amazon.com Inc 0.43 Meta Platforms Inc Class A 0.34 Total 3.00





Investment Growth



Trailing Returns - Investment and Category

	YID	1 Year	3 years
StarTrack Retirement Income Fund®	3.08	9.32	1.99
US Fund Target-Date 2000-2010	2.44	8.59	1.25

Risk & Return Since Inception

	Inv	Cat Avg
Return	3.57	4.13
Std Dev Population	6.20	7.93
Downside Deviation	4.72	3.32
Alpha	0.24	0.23
Beta	0.48	0.63
R2	93.41	97.24
Sharpe Ratio (arith)	0.37	0.36
Tracking Error	6.67	4.83

Principal Risk

Performance information reflects past performance and does not guarantee future results. All returns are net of any fees that accrued within the fund, for more information on the fees please visit the fund's web page noted above. Investment return and principal value will fluctuate such that shares, when redeemed, may be worth more or less than their original cost. All returns that exceed 12 months are annualized.

Investment Products: Not FDIC Insured - No Bank Guarantee - May Lose Value

Subadvisor:

Trustee:



Matrix Trust Company 717 17th Street, Suite 1300 Denver, CO 80202

Email: MatrixAdvisorServices@Broadridge.com Phone: 866.935.6824



Rogers Wealth Group Craig Rogers 1330 Summit Avenue Fort Worth, TX 76102 T: 866-4-ROGERS

© 2021 Morningstar. All Rights Reserved. The information contained herein: (1) is proprietary to Morningstar and/or its content providers; (2) may not be copied or distributed; and (3) is not warranted to be accurate, complete or timely. Neither Morningstar nor its content providers are responsible for any damages or losses arising from any use of this information. Past performance is no guarantee of future results.

^{*}No commissions or redemption fees charged for purchases and sales of interests in the fund